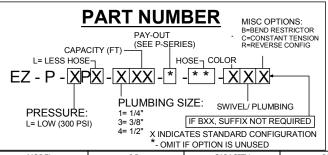
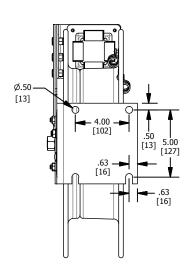


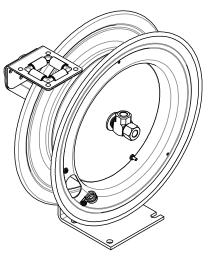
### **ALUMI PRO:**

- COMPACT, LIGHTER WEIGHT THAN STD P-SERIES
- ARM POSITIONS IN SAME CONFIGS AS P-SERIES
- POWDER COATED BLUE STD
- NON-CORROSIVE
- HEAVIST REEL WEIGHS IN AT 31 LBS (P-LP-425-AL) STEEL VERSION- 44 LBS



MODEL	I.D.	CAPACITY	PSI	WEIGHT
	in[mm]	ft[m]	PSI [BAR]	lbs[kg]
P-LP-125-AL	1/4 [6.3]	25 [7.6]	300 [21]	15 [7]
P-LP-150-AL	1/4 [6.3]	50 [15]	300 [21]	18 [8]
P-LP-325-AL	3/8 [9.5]	25 [7.6]	300 [21]	16 [7]
P-LP-350-AL	3/8 [9.5]	50 [15]	300 [21]	20 [9]
P-LP-425-AL	1/2 [12]	25 [7.6]	300 [21]	29 [13]
P-LP-430-AL	1/2 [12]	30 [9.1]	300 [21]	31 [14]





SPECIFICATIONS					
FEATURE	SPEC.	OPTION			
PRESSURE	300 PSI	-			
TEMPERATURE	-15 TO +150 F				
(HOSE DEPENDANT)	-15 IO +150 F	-			
INLET THREAD	NPT FEMALE	BSP			
OUTLET THREAD	NPT MALE (ON HOSE)	BSP			

MATERIAL SPECIFICATIONS					
MATERIAL	OPTIONS				
BRASS (1/4" - 3/8")	-				
NITRILE	VITON, EPDM, FOOD GRADE				
STEEL	-				
BRONZE, SELF LUBE	-				
RUBBER	STAINLESS HARDWARE				
	RED (R), GREEN (N), WHITE				
BLUE POWDER COAT (B)	(W), BLACK [WRINKLE (C)/				
	GLOSS (K)], GREY (G)				
	MATERIAL BRASS (1/4" - 3/8")  NITRILE STEEL BRONZE, SELF LUBE RUBBER				

#### STANDARD HOSE:

TY	/PE	SIZE	COLOR	COVER	TUBE	REINFORCEMENT	PRESSURE	TEMP RANGE
L	P	1/4" TO 1/2"	RED	PVC	PVC	YARN	300 PSI	-15 TO +150 F

#### **OPTIONAL HOSE:**

SUFFIX	SIZE	COLOR	COVER	TUBE	REINFORCEMENT	PRESSURE	TEMP RANGE
OG	1/4" TO 1/2"	BLACK	NEOPRENE	NITRILE	2 TEXTILE SPIRAL	300 PSI	-20 TO +212 F
RH	1/4" TO 1/2"	RED	EPDM	EPDM	2 TEXTILE SPIRAL	300 PSI	-40 TO +212 F
BH	1/4" TO 1/2"	BLACK	EPDM	EPDM	2 TEXTILE SPIRAL	300 PSI	-40 TO +212 F
BP	1/4" TO 1/2"	BLUE	PVC	PVC	YARN	300 PSI	-15 TO +150 F
YP	1/4" TO 1/2"	YELLOW	PVC	PVC	YARN	300 PSI	-15 TO +150 F

# COXREELS 5865 S Ash Avenue 1-800-COX-REEL www.coxreels.com

THIS DOCUMENT CONTAINS PROPRIETARY INFORMATION AND IS THE PROPERTY OF COXREELS, INC. THE COPYING, DISTRIBUTION AND UTILIZATION OF THIS DOCUMENT AS WELL AS COMMUNICATION OF ITS CONTENT TO OTHERS WITHOUT THE WRITTEN AUTHORIZATION OF COXREELS, INC., IS PROHIBITED.

## ALUMI PRO SERIES

	DWG. NO.:		REV.
,	Al	-	
	3RD ANGLE	INTERPERT PER	SIZE: A
N	$  \Theta \triangleleft  $	ASME : Y14.5M-1994 DO NOT SCALE DWG.	SHT:1 OF:1